AUGUST 29, 2013



COMPANY PROFILE

Sparebanken Møre

Ålesund, Norway

| | | | | | its | |
|--|--|--|--|--|-----|--|
| | | | | | | |
| | | | | | | |

| COMPANY OVERVIEW | |
|---------------------------|----|
| FINANCIAL HIGHLIGHTS | |
| (AS REPORTED) | 2 |
| BUSINESS ACTIVITIES | 3 |
| DISTRIBUTION CAPACITY AND | |
| MARKET SHARE | 4 |
| OWNERSHIP AND STRUCTURE | 4 |
| Ownership Structure | 5 |
| Subsidiaries | |
| COMPANY MANAGEMENT | 6 |
| COMPANY HISTORY | 8 |
| PEER GROUP | 9 |
| RELATED WEBSITES AND | |
| INFORMATION SOURCES | 9 |
| MOODY'S RELATED RESEARCH | 10 |

Analyst Contacts:

| LONDON | +44.20.7772.5454 |
|--------|------------------|
| | |

Simon Harris +44.20.7772.1576

Managing Director - Financial Institutions
simon.harris@moodys.com

Company Overview

Sparebanken Møre is a regional savings bank that has been operating in the western Norway county of Møre and Romsdal for 170 years. The bank has a well-established market position in the county, where it held market shares of approximately 20% in terms of lending and approximately 30% in terms of deposits as of 31 March 2013. As of 30 June 2013, the bank reported a total consolidated asset base of NOK52.8 billion (€6.7 billion).

Sparebanken Møre provides retail and corporate banking and other financial services, including leasing and real estate brokerage. It also offers share trading and capital management advice and distributes insurance products.

Sparebanken Møre was established in April 1985 through the merger of 20 small savings banks in the county of Møre and Romsdal. In addition, it acquired Sandøy Sparebank in 1986, Sparebanken Romsdal in 1990 and Tingvoll Sparebank in 2009.

Sparebanken Møre's equity certificates (ECs) are traded on the Oslo Stock Exchange (Stock code: MORG). As of 30 June 2013, the largest shareholder of the bank was Sparebankstiftelsen Tingvoll, which held a share of 10.3%.

Note: Currency converted using exchange rate of NOK–€0.12653, as of 30 June 2013 Source: Company Reports (annual report Dec 2012, Dec 2011, Dec 2009 and Dec 2008, Q1 interim report Mar 2013, Q2 interim report June 2013), Moody's research, Oslo Stock Exchange, www.oanda.com

This report, exclusively provided to you by Moody's, presents a convenient summary of as reported, publicly available information. The information is not adjusted for Moody's analytic purposes. For Moody's Ratings, Opinion and Analytics on this company, please [Click here]. To access the latest Moody's Credit Opinion on this company, please [Click here].

Financial Highlights (as Reported)

Note: The financials presented below are those reported by the entity and are not adjusted for Moody's analytic purposes. For Moody's generated ratios on Sparebanken Møre, please see < Sparebanken Møre page on moodys.com>.

EXHIBIT 1

Latest Full-Year Results

Sparebanken Møre

| (In NOK Million) | 31-Dec-12 | 31-Dec-11 | 31-Dec-10 | % Change 12/11 | % Change 11/10 |
|--|-----------|-----------|-----------|-------------------|-------------------|
| NOK/€, Period end | 0.13543 | 0.12872 | 0.12787 | - | _ |
| Total Assets | 51,632 | 48,468 | 44,441 | 6.53 | 9.06 |
| Total Shareholders' Equity | 3,761 | 3,256 | 3,253 | 15.51 | 0.09 |
| Shareholders' Equity excluding Minority Interest | - | - | - | - | _ |
| Net Capital | 4,786 | 4,173 | 3,925 | 14.69 | 6.32 |
| Tier 1 Ratio (%) | 13.70 | 12.00 | 12.03 | 169 bps | (2) bps |
| Net Income | 530 | 379 | 458 | 39.84 | (17.25) |
| Net Income Attributable to Equity Holders | _ | - | _ | - | _ |

Note: 1) Consolidated figures are considered

EXHIBIT 2

Latest First-Half Results

Sparebanken Møre

| (In NOK Million) | 30-June-13 | 30-June-12 | % Change 13/12 |
|--|------------|------------|-------------------|
| NOK/€, Period end | 0.12653 | 0.13253 | _ |
| Total Assets | 52,825 | 49,392 | 6.95 |
| Total Shareholders' Equity | 3,774 | 3,313 | 13.91 |
| Shareholders' Equity excluding Minority Interest | - | - | - |
| Net Capital | 4,918 | 3,832 | 28.34 |
| Tier 1 Ratio (%) | 13.30 | 11.06 | 224 bps |
| Net Income | 201 | 200 | 0.50 |
| Net Income Attributable to Equity Holders | - | - | - |

Note: 1) Unaudited consolidated figures are considered

^{2) &}quot;Shareholders' Equity excluding Minority Interest" and "Net Income Attributable to Equity Holders" are not applicable for the bank Source: Company Reports (annual report Dec 2012 and Dec 2011), www.oanda.com

^{2) &}quot;Shareholders' Equity excluding Minority Interest" and "Net Income Attributable to Equity Holders" are not applicable for the bank Source: Company Report (Q2 interim report June 2013), www.oanda.com

Business Activities

Sparebanken Møre provides retail and corporate banking and other financial services, including leasing products, real estate brokerage, financing, deposits, insurance, hedging, trade finance, payment transmission, financial information, financial advisory facilities and personal portfolio management services.

The bank reports its activities under the following business segments: Corporate; Retail; Real Estate Brokerage; and Elimination/Investment/Other. For the financial year ended 31 December 2012 (2012), the largest contributor to the bank's total income was the Retail segment (49.3%).

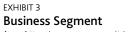
Corporate: This segment provides deposit-taking, loans, payments, savings and investment products and financial advisory services to corporate customers. Through this segment, the bank also offers financing services (loans secured by mortgages on commercial property) through its wholly owned subsidiary Møre Boligkreditt AS. In 2012, this segment accounted for 41.3% of the bank's total income.

Retail: This segment offers deposits, loans, payments, savings and investment products and financial advisory facilities to retail customers. It also offers financing services (loans secured by mortgages on residential property) through Møre Boligkreditt AS. In 2012, this segment accounted for 49.3% of the bank's total income.

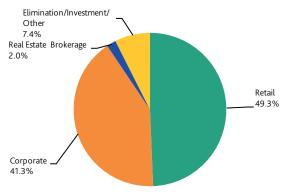
Real Estate Brokerage: The bank provides real estate brokerage services to retail and corporate customers through its wholly owned subsidiary Møre Eiendomsmegling AS. In 2012, this segment accounted for 2.0% of the bank's total income.

Elimination/Investment/Other: This segment primarily comprises ownership and management of real estate services, as well as the bank's leasing services. In 2012, it accounted for 7.4% of the bank's total income.

Source: Company Reports (annual report Dec 2012, Dec 2010 and Dec 2009, Q1 interim report Mar 2013)



(% of Total Income, consolidated, for 2012)

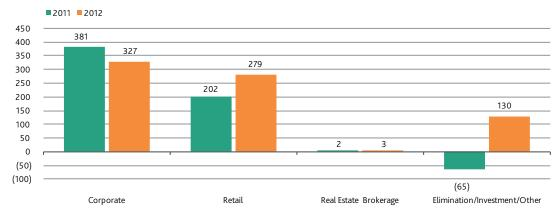


Source: Company Report (annual report Dec 2012, Pg: 72)

MOODY'S INVESTORS SERVICE

EXHIBIT 4

Profit/(Loss) Before Tax per Business Segment (consolidated, in NOK Million)



Note: Comparable figures for 2010 are not available, due to change in segment reporting in 2012 Source: Company Report (annual report Dec 2012, Pg: 72)

Distribution Capacity and Market Share

The regional savings bank Sparebanken Møre has a well-established market position in the western Norway county of Møre and Romsdal, where it held market shares of approximately 20% in terms of lending and approximately 30% in terms of deposits as of 31 March 2013. As of that date, the bank provided its products and services through a network of 30 branches, and had 160,500 active retail customers and 9,500 corporate customers. It also provides its services through alternative distribution channels, including payment cards and internet, mobile and telephone banking.

As of 31 December 2011, its shares of the Norwegian market were estimated to be over 1% in terms of lending and 1.5% in terms of deposits.

Source: Company Reports (annual report Dec 2012, Dec 2011 and Dec 2009, Q1 presentation Mar 2013), Moody's research

Ownership and Structure

As a Norwegian savings bank, Sparebanken Møre has a unique ownership structure; it is an independent foundation with holders of ECs, rather than shareholders or traditional owners. The main difference between ECs and shares is that ECs give ownership rights to specific parts of a bank's capital. In addition, the governing bodies of savings banks have a broader representation than those of commercial banks. However, in July 2009, amendments to the related legislation resulted in ECs becoming more like shares.

As of 30 June 2013, the bank had 7,841,116 ECs in issue. Since 1988, these have been listed on the Oslo Stock Exchange, which is regulated by Finanstilsynet (The Financial Supervisory Authority of Norway; Stock code: MORG).

The only shareholder that holds more than 10.0% of the total ECs is Sparebankstiftelsen Tingvoll. As of 30 June 2013, the 20 largest holders of ECs together accounted for 40.1% of the total holdings.

During the second quarter of 2013, Sparebanken Møre issued new ECs through a Private Placement with a total volume of NOK275 million (€34.2 million). This will be followed by a Repair Offering limited to NOK100 million and an employee issue limited to NOK10 million in the third quarter of 2013.

Source: Company Reports (annual report Dec 2012, Q2 interim report June 2013), Oslo Stock Exchange, Moody's research, www.finanstilsynet.no

Ownership Structure

As of 30 June 2013, the top 10 EC holders in Sparebanken Møre were as follows:

| EXHIBIT 5 | | | | | | |
|------------------------------|---------------|--------|--|--|--|--|
| Sparebanken Møre | | | | | | |
| Top 10 EC Holders | Number of ECs | % Held | | | | |
| Sparebankstiftelsen Tingvoll | 806,576 | 10.29 | | | | |
| Pareto Aksje Norge | 451,015 | 5.75 | | | | |
| MP Pensjon | 363,796 | 4.64 | | | | |
| Wenaas-Gruppen AS | 250,000 | 3.19 | | | | |
| Pareto Aktiv | 190,776 | 2.43 | | | | |
| Beka Holding AS | 133,462 | 1.70 | | | | |
| Farstad Shipping ASA | 112,909 | 1.44 | | | | |
| Pareto Verdi VPF | 102,427 | 1.31 | | | | |
| Stiftelsen Kjell Holm | 90,779 | 1.16 | | | | |
| Odd Slyngstad | 80,323 | 1.02 | | | | |

Source: Company Report (Q2 interim report June 2013)

Subsidiaries

EXHIBIT 6

As of 31 December 2012, the bank held interests in the following subsidiaries:

| Sparebanken Møre | | | | | |
|-------------------------|--------------|------------------------|--------|--|--|
| Subsidiary | Home Country | Core Operation | % Held | | |
| Møre Eiendomsmegling AS | Norway | Real estate brokers | 100 | | |
| Sparebankeiendom AS | Norway | Real estate management | 100 | | |
| Møre Boligkreditt AS | Norway | Funding | 100 | | |

Source: Company Report (annual report Dec 2012)

Company Management

| Company Management | Current Title | Age |
|-------------------------|--|-----|
| Olav Arne Fiskerstrand | Sparebanken Møre: Chief Executive Officer and President | 56 |
| etil Hauge | Sparebanken Møre: Executive Vice President, Head of Information and Compliance Division | 40 |
| Idar Vattøy | Sparebanken Møre: Executive Vice President, Head of Accounting, Risk Management and Human Resources Division | 53 |
| Erik Røkke | Sparebanken Møre: Executive Vice President, Head of Credit Control and Legal Division | 43 |
| Terje Krøvel | Sparebanken Møre: Executive Vice President, Head of Corporate Division-Sunnmøre | 53 |
| Kjell Jan Brudevoll | Sparebanken Møre: Executive Vice President, Head of Corporate Division-Søre Sunnmøre | 58 |
| Sigrid Gjendem Fjørtoft | Sparebanken Møre: Executive Vice President, Head of Corporate Division-Romsdal and Nordmøre | 54 |
| Runar Sandanger | Sparebanken Møre: Executive Vice President, Head of Treasury and Market Division | 55 |
| Perdy Lunde | Sparebanken Møre: Executive Vice President, Head of Product Development Division | 55 |
| Trond Nydal | Sparebanken Møre: Executive Vice President, Head of Retail Market Division | 43 |

As of 31 Mar 2013

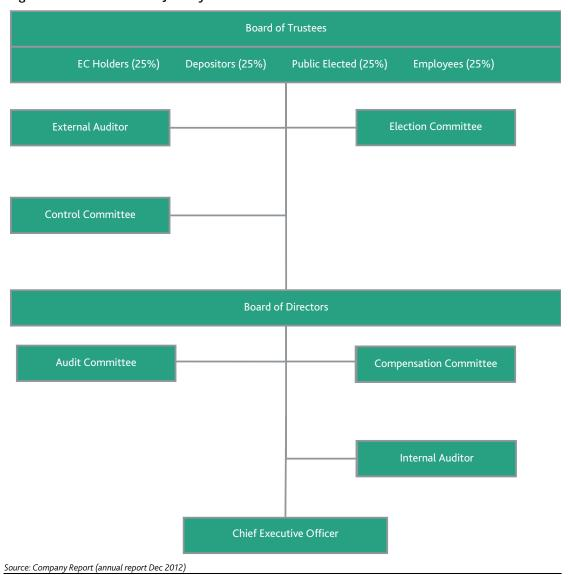
| Board of Directors | Affiliations |
|---------------------------|---|
| Leif Arne Langøy | Sparebanken Møre: Chairman of the Board of Directors; |
| | Lapas AS: Owner and General Manager |
| Roy Reite | Sparebanken Møre: Deputy Chairman of the Board of Directors; |
| | Vard Holdings Limited: Chief Executive Officer |
| Ragna Brenne Bjerkeset | Sparebanken Møre: Member of the Board of Directors; |
| | Tine Rådgiving: Marketing Manager |
| Henning Sundet | Sparebanken Møre: Member of the Board of Directors; |
| | Borgstein AS: Chief Financial Officer; Island Offshore Group: Chief Financial Officer |
| Elisabeth Maråk Støle | Sparebanken Møre: Member of the Board of Directors; |
| | NHO Møre og Romsdal, OFV and Sunnmørsposten: Member of the Board; |
| | Møreforsikring: Managing Director |
| Ingvild Vartdal | Sparebanken Møre: Member of the Board of Directors; |
| | Law Committee for Tax Law: Member; |
| | I.P. Huse AS: Member of the Board; |
| | Vartdal Holding AS and Vartdal Plastindustri AS: Chairman of the Board of Directors; |
| | Adviso Advokatfirma AS: Partner |
| Turid Håndlykken Sylte | Sparebanken Møre: Member of the Board of Directors; Employee Representative |

As of 7 Aug 2013

Source: Company Reports (annual report Dec 2012, Q2 interim report June 2013, Q1 presentation Mar 2013)

EXHIBIT 7

Organisational Chart as of 8 January 2013



MOODY'S INVESTORS SERVICE

Company History

Sparebanken Møre was established in April 1985 through the merger of 20 small savings banks in the western Norway county of Møre and Romsdal. Most of these banks had a single office and operated in a single municipality. In 1986, Sparebanken Møre acquired Sandøy Sparebank, and in 1990, Sparebanken Romsdal.

In 2005, Sparebanken Møre acquired two real estate brokerage companies – Krogsveen og Raknes AS and Paulsen og Bakke AS – to create the new company Møre Eiendomsmegling AS. In 2006, the bank acquired Storgata 41-45 Molde AS. In 2007, Sparebanken Møre established Møre Bankbygg AS by demerging Sparebankeiendom AS.

In November 2008, Sparebanken Møre was granted the necessary licence to conduct mortgage business through its wholly owned subsidiary Marine Capital Management AS. In December 2008, Marine Capital Management AS was converted into a mortgage company and renamed Møre Boligkreditt AS, which issues covered bonds and provides loans secured by mortgages on residential and commercial property.

In November 2009, Sparebanken Møre acquired Tingvoll Sparebank and converted the bank into a foundation, Sparebankstiftelsen Tingvoll, to promote savings bank activities in the region.

In 2010, the bank's subsidiaries Møre Bankbygg AS and Storgata 41-45 Molde AS were merged with its wholly owned subsidiary Sparebankeiendom AS.

In March 2012, the Board of Directors of Sparebanken Møre proposed to its Board of Trustees that the bank merge with its wholly owned subsidiary Møre Finans AS. The merger was completed in August 2012.

Source: Company Reports (annual report Dec 2012, Dec 2011, Dec 2008 and Dec 2006, Q1 interim report Mar 2012, interim report Sep 2009), Moody's research

Peer Group

- » Aktia Bank Plc
- » Fana Sparebank
- » Jyske bank A/S
- » Länsförsäkringar Bank AB (publ)
- » Ringkjøbing Landbobank A/S
- » Sparebanken Hedmark
- » SpareBank 1 SR-Bank
- » SpareBank 1 SMN
- » SpareBank 1 Nord-Norge
- » Sparebanken Vest
- » Sparebanken Øst
- » Sparebanken Pluss
- » Sparebanken Sogn og Fjordane
- » Sparebanken Sor
- » Storebrand Bank
- » Sydbank A/S

Related Websites and Information Sources

For additional information, please see:

- » the company's website: www.sbm.no
- » the regulator's website: www.finanstilsynet.no
- » the central bank's website: www.norges-bank.no

MOODY'S has provided links or references to third party World Wide Websites or URLs ("Links or References") solely for your convenience in locating related information and services. The websites reached through these Links or References have not necessarily been reviewed by MOODY'S, and are maintained by a third party over which MOODY'S exercises no control. Accordingly, MOODY'S expressly disclaims any responsibility or liability for the content, the accuracy of the information, and/or quality of products or services provided by or advertised on any third party web site accessed via a Link or Reference. Moreover, a Link or Reference does not imply an endorsement of any third party, any website, or the products or services provided by any third party.

Moody's Related Research

Credit Opinion:

» Sparebanken Møre

Banking System Outlook:

» Norway, February 2013 (148693)

Banking System Profile:

» Norway, May 2012 (141857)

To access any of these reports, click on the entry above. Note that these references are current as of the date of publication of this report and that more recent reports may be available. All research may not be available to all clients.

| Report Number: 157741 | |
|---|----------------------|
| Author lessica Svantesson | Editor Karen Wong |
| Production Specialist Cassina Brooks | - |

© 2013 Moody's Investors Service, Inc. and/or its licensors and affiliates (collectively, "MOODY'S"). All rights reserved.

CREDIT RATINGS ISSUED BY MOODY'S INVESTORS SERVICE, INC. ("MIS") AND ITS AFFILIATES ARE MOODY'S CURRENT OPINIONS OF THE RELATIVE FUTURE CREDIT RISK OF ENTITIES, CREDIT COMMITMENTS, OR DEBT OR DEBT-LIKE SECURITIES, AND CREDIT RATINGS AND RESEARCH PUBLICATIONS PUBLISHED BY MOODY'S ("MOODY'S PUBLICATIONS") MAY INCLUDE MOODY'S CURRENT OPINIONS OF THE RELATIVE FUTURE CREDIT RISK OF ENTITIES, CREDIT COMMITMENTS, OR DEBT OR DEBT-LIKE SECURITIES. MOODY'S DEFINES CREDIT RISK AS THE RISK THAT AN ENTITY MAY NOT MEET ITS CONTRACTUAL, FINANCIAL OBLICATIONS AS THEY COME DUE AND ANY ESTIMATED FINANCIAL LOSS IN THE EVENT OF DEFAULT. CREDIT RATINGS DO NOT ADDRESS ANY OTHER RISK, INCLUDING BUT NOT LIMITED TO: LIQUIDITY RISK, MARKET VALUE RISK, OR PRICE VOLATILITY. CREDIT RATINGS AND MOODY'S OPINIONS INCLUDED IN MOODY'S PUBLICATIONS ARE NOT STATEMENTS OF CURRENT OR HISTORICAL FACT. CREDIT RATINGS AND MOODY'S PUBLICATIONS DO NOT CONSTITUTE OR PROVIDE INVESTMENT OR FINANCIAL ADVICE, AND CREDIT RATINGS AND MOODY'S PUBLICATIONS ARE NOT AND DO NOT PROVIDE RECOMMENDATIONS TO PURCHASE, SELL, OR HOLD PARTICULAR SECURITIES. NEITHER CREDIT RATINGS NOR MOODY'S PUBLICATIONS COMMENT ON THE SUITABILITY OF AN INVESTMENT FOR ANY PARTICULAR INVESTOR. MOODY'S ISSUES ITS CREDIT RATINGS AND PUBLISHES MOODY'S PUBLICATIONS WITH THE EXPECTATION AND UNDERSTANDING THAT EACH INVESTOR WILL MAKE ITS OWN STUDY AND EVALUATION OF EACH SECURITY THAT IS UNDER CONSIDERATION FOR PURCHASE, HOLDING, OR SALE.

ALL INFORMATION CONTAINED HEREIN IS PROTECTED BY LAW, INCLUDING BUT NOT LIMITED TO, COPYRIGHT LAW, AND NONE OF SUCH INFORMATION MAY BE COPIED OR OTHERWISE REPRODUCED, REPACKAGED, FURTHER TRANSMITTED, TRANSFERRED, DISSEMINATED, REDISTRIBUTED OR RESOLD, OR STORED FOR SUBSEQUENT USE FOR ANY SUCH PURPOSE, IN WHOLE OR IN PART, IN ANY FORM OR MANNER OR BY ANY MEANS WHATSOEVER, BY ANY PERSON WITHOUT MOODY'S PRIOR WRITTEN CONSENT.

All information contained herein is obtained by MOODY'S from sources believed by it to be accurate and reliable. Because of the possibility of human or mechanical error as well as other factors, however, all information contained herein is provided "AS IS" without warranty of any kind. MOODY'S adopts all necessary measures so that the information it uses in assigning a credit rating is of sufficient quality and from sources MOODY'S considers to be reliable including, when appropriate, independent third-party sources. However, MOODY'S is not an auditor and cannot in every instance independently verify or validate information received in the rating process. Under no circumstances shall MOODY'S have any liability to any person or entity for (a) any loss or damage in whole or in part caused by, resulting from, or relating to, any error (negligent or otherwise) or other circumstance or contingency within or outside the control of MOODY'S or any of its directors, officers, employees or agents in connection with the procurement, collection, compilation, analysis, interpretation, communication, publication or delivery of any such information, or (b) any direct, indirect, special, consequential, compensatory or incidental damages whatsoever (including without limitation, lost profits), even if MOODY'S is advised in advance of the possibility of such damages, resulting from the use of or inability to use, any such information. The ratings, financial reporting analysis, projections, and other observations, if any, constituting part of the information contained herein are, and must be construed solely as, statements of opinion and not statements of fact or recommendations to purchase, sell or hold any securities. Each user of the information contained herein must make its own study and evaluation of each security it may consider purchasing, holding or selling.

NO WARRANTY, EXPRESS OR IMPLIED, AS TO THE ACCURACY, TIMELINESS, COMPLETENESS, MERCHANTABILITY OR FITNESS FOR ANY PARTICULAR PURPOSE OF ANY SUCH RATING OR OTHER OPINION OR INFORMATION IS GIVEN OR MADE BY MOODY'S IN ANY FORM OR MANNER WHATSOEVER.

MIS, a wholly-owned credit rating agency subsidiary of Moody's Corporation ("MCO"), hereby discloses that most issuers of debt securities (including corporate and municipal bonds, debentures, notes and commercial paper) and preferred stock rated by MIS have, prior to assignment of any rating, agreed to pay to MIS for appraisal and rating services rendered by it fees ranging from \$1,500 to approximately \$2,500,000. MCO and MIS also maintain policies and procedures to address the independence of MIS's ratings and rating processes. Information regarding certain affiliations that may exist between directors of MCO and rated entities, and between entities who hold ratings from MIS and have also publicly reported to the SEC an ownership interest in MCO of more than 5%, is posted annually at www.moodys.com under the heading "Shareholder Relations — Corporate Governance — Director and Shareholder Affiliation Policy."

For Australia only: Any publication into Australia of this document is pursuant to the Australian Financial Services License of MOODY'S affiliate, Moody's Investors Service Pty Limited ABN 61 003 399 657AFSL 336969 and/or Moody's Analytics Australia Pty Ltd ABN 94 105 136 972 AFSL 383569 (as applicable). This document is intended to be provided only to "wholesale clients" within the meaning of section 761G of the Corporations Act 2001. By continuing to access this document from within Australia, you represent to MOODY'S that you are, or are accessing the document as a representative of, a "wholesale client" and that neither you nor the entity you represent will directly or indirectly disseminate this document or its contents to "retail clients" within the meaning of section 761G of the Corporations Act 2001. MOODY'S credit rating is an opinion as to the creditworthiness of a debt obligation of the issuer, not on the equity securities of the issuer or any form of security that is available to retail clients. It would be dangerous for retail clients to make any investment decision based on MOODY'S credit rating. If in doubt you should contact your financial or other professional adviser.

